CSPR Requirements Title I, Part A / Title I, Part D

Barbara Greene

Title I, Part A Coordinator

John Woodard

Title I, Part D Coordinator

mdek12.org





VISION

To create a world-class educational system that gives students the knowledge and skills to be successful in college and the workforce, and to flourish as parents and citizens

MISSION

To provide leadership through the development of policy and accountability systems so that all students are prepared to compete in the global community





State Board of Education STRATEGIC PLAN GOALS



ALL Students Proficient and Showing Growth in All Assessed Areas

EVERY School Has Effective Teachers and Leaders





EVERY Student Graduates from High School and is Ready for College and Career

Uses a World-Class Data System to Improve Student Outcomes





EVERY Child Has Access to a High-Quality Early Childhood Program

EVERY School and District is Rated "C" or Higher







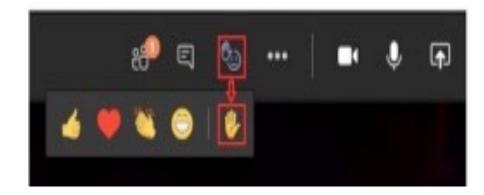


- Please mute yourself unless you have a question to reduce background noise
- Please cut the camera off to save bandwidth to reduce technical glitches
- Please ask questions throughout the presentation via chat or "raise hand" feature



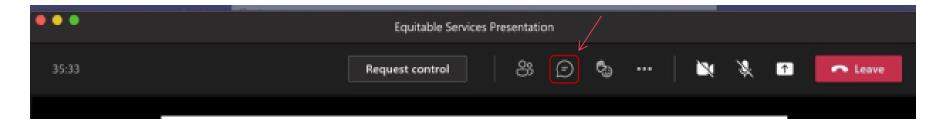
"Raise Hand" Feature

Just select Show reactions in the meeting controls, and then choose Raise your hand . Everyone in the meeting will see that you've got your hand up.





"Chat" Feature.



To use the chat feature in Teams, simply click the chat icon. The **chat box** will appear on the right. Type your message in the chat box and click the "Send" icon to send your question



- This session will be recorded to increase availability and access to the CSPR Title I, Part A, and Title I, Part D technical assistance meeting.
- Recording will be available as a resource.
- The Title I, Part A documents will be uploaded to MCAPS, MDE Document Library, Consolidated State Performance Report (CSPR), 2022-2023 School Year folder.
- The Title I, Part D documents will be uploaded to MCAPS, MDE Document Library, Consolidated State Performance Report (CSPR), 2022-2023 School Year folder.





- The goal of this session is to provide LEAs with an overview of the Consolidated State Performance Report (CSPR) and the required Annual reporting process to the USDE for Title I, Part A and Title I, Part D programs.
- Our objective is to ensure all data reported to USDE through the CSPR Title I, Part A and Title I, Part D surveys is 100% accurate.



- Title I, Part A Survey Overview
- Title I, Part A Survey
- Questions
- Title I, Part D Subpart 2 Survey
- Title I, Part A Survey Overview
- Questions



The Consolidated State Performance Report(CSPR) is the required annual reporting tool for each State, the Bureau of Indian Education, the District of Columbia, and Puerto Rico as authorized under Section 8303[1]of the *Elementary and Secondary Education Act (ESEA)*, as amended by the, *Every Student Succeeds Act of 2015(ESSA)*[2].





Please complete the District's information in questions 1-5.

Title I, Part A, 2021-2022

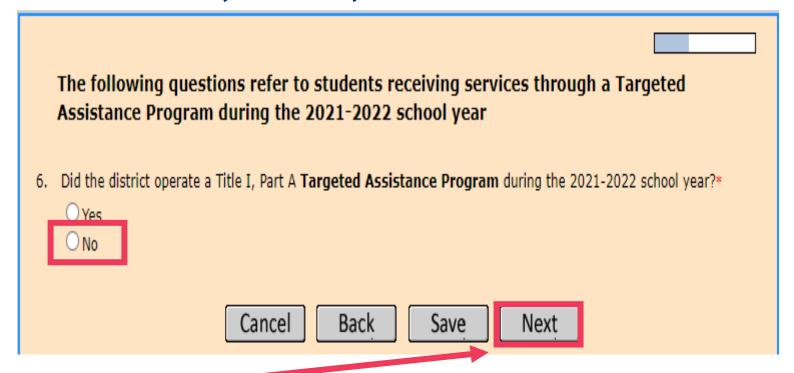
District Information	
1. District Name*	
2. Four Digit District Code*	
3. Federal Programs Coordinator - Name*	
4. Federal Programs Coordinator's Email Address*	
5. Federal Programs Coordinator's Phone Number* Note: Please enter the area code and phone number without dashes.	
Cancel Save Next	



There were no Targeted Assistant Programs Implemented during the 2021-2022 school year. All LEAs must select "NO."

The survey will take you to question number 19.

Title I, Part A, 2021-2022





Title I, Part A, 2021-2022

All LEAs must select "YES."

Schoolwide Program: The following questions 19 through 24 refer to students receiving services through a Schoolwide Program during the 2021-2022 school year.
19. Did the district operate a Title I, Part A - Schoolwide Program during the 2021-2022 school year?* Ores No
Cancel Back Save Next



Schoolwide Program

Question 20 refers to students receiving services through a Schoolwide program during 2021-2022 school year.

Title I, Part A, 2021-2022

Schoolwide Program: The following questions 19 through 24 refer to students receiving services through a Schoolwide Program during the 2021-2022 school year. 19. Did the district operate a Title I, Part A - Schoolwide Program during the 2021-2022 school year?* Yes		
○ No		
	mber of students who received services thorugh a Schoolwide Program during the 2021-2022 school d grade. If you didn't provide any services, enter a zero into one of the boxes below.*	
0-2 years old		
3-5 years old		
kindergarten		
1st grade		
2nd grade		
3rd grade		
4th grade		
5th grade		
6th grade		
7th grade		
8th grade		
9th grade		
10th grade		
11th grade		
12th grade		
Ungraded		
	Cancel Back Save Next	



If the LEA provided equitable services during the 2021-2022 School year, select "YES," the survey will take you to question Number 22.

Title I, Part A, 2021-2022



If the LEA did not provide equitable services, select "NO," the survey will take you to question number 23.



Schoolwide Programs-Equitable Services

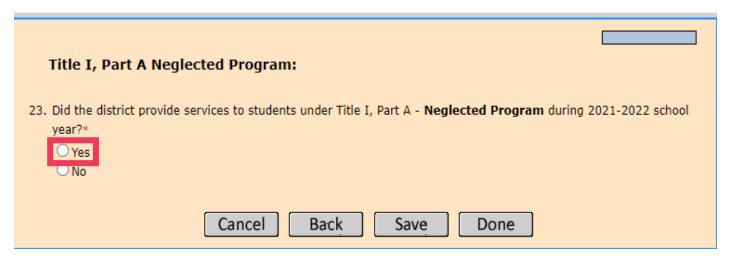
Enter the number of private school students who received Title I services during the 2021-2022 school year by age and grade.

Schoolwide	Program - Equitable Serv	vices:			
21. Did the district • Yes • No	provide services to private sch o	ool students during 20:	21-2022 school year?*		
	nber of private school student d grade. If you didn't provide ser			2021-22	school
0-2 years old					
3-5 years old					
kindergarten					
1st grade					
2nd grade					
3rd grade					
4th grade					
5th grade					
6th grade					
7th grade					
8th grade					
9th grade					
10th grade					
11th grade					
12th grade					
Ungraded					
	Cancel	Sack	Next		



If the LEA provided Neglected services during the 2021-2022 school year, select "YES" and complete Number 24.

Title I, Part A, 2021-2022



If the LEA did not provide services, select "NO."



If you selected "Yes" in question 23, complete Number 24.

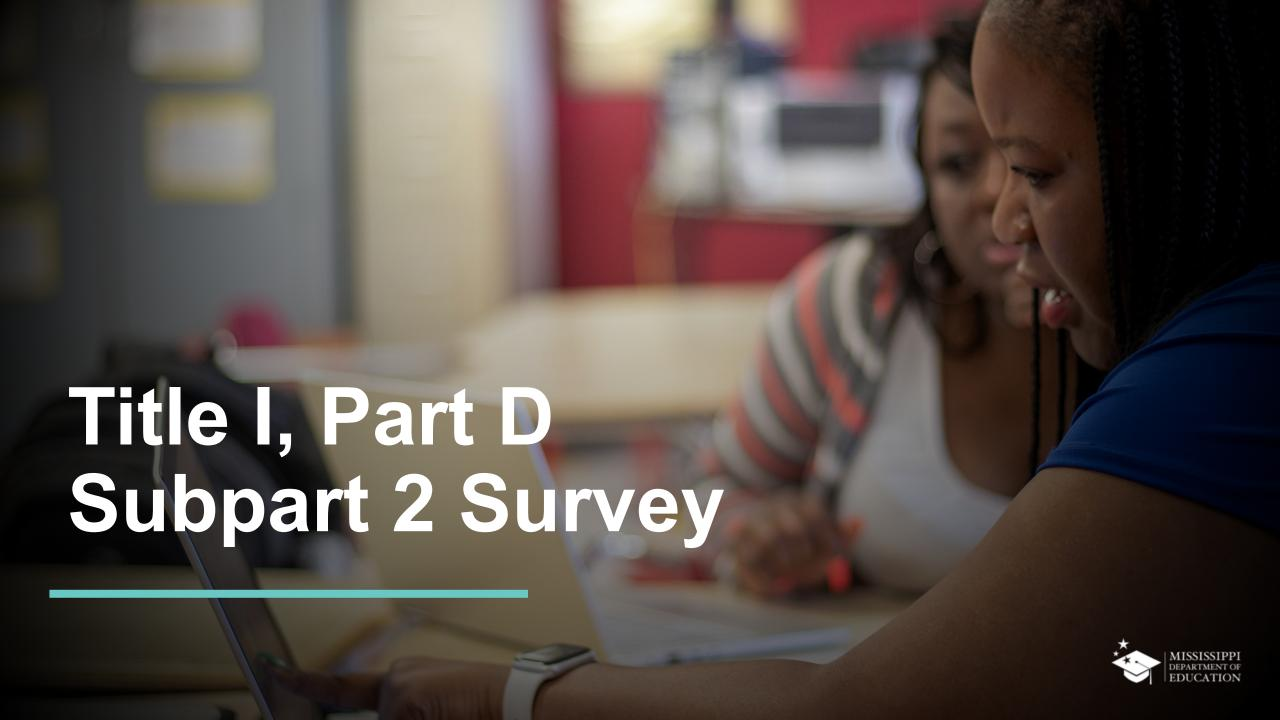
Select "Save" And "Done."

Title I, Part A, 2021-2022

Title I, Part A N	eglected Program:
23. Did the district prov year?* • Yes • No	vide services to students under Title I, Part A - Neglected Program during 2021-2022 school
	of students who who received services under the Title I, Part A - Neglected program during the rear. If you didn't provide services, enter a zero in the box(es) below.*
0-2 years old	
age 3-5 years old	
kindergarten	
1st grade	
2nd grade	
3rd grade	
4th grade	
5th grade	
6th grade	
7th grade	
8th grade	
9th grade	
10th grade	
11th grade	
12th grade	
Ungraded	
	Cancel Back Save Done



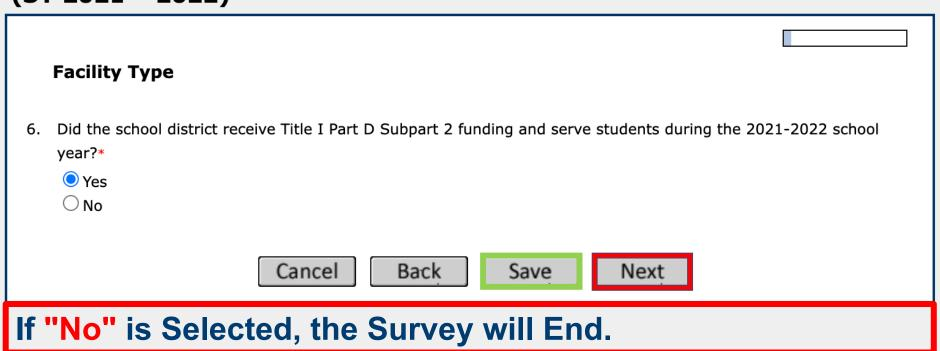




All
questions
with an
asterisk
require a
response
or the
system
will not
proceed.

	Contact Information
1.	Provide the school district's name.*
	Your District
2.	Provide the school district's district code.*
	1010
3.	Provide the name of the school district's Title I Part D (TIPD) Director or Federal Programs Coordinator.*
	Your Name
4.	Provide the school district's TIPD Director or Federal Programs Coordinator's email address.*
	YourSchools@email.com
5.	Provide the school district's TIPD Director or Federal Programs Coordinator's phone number.
	Optional
	Cancel Save Next
	Cancel







7.	Indicate the type of facility.*
	At-Risk Programs (At-Risk Programs: Programs operated (through LEAs) hat target students who are at risk of academic failure, have a drug or alcohol problem, are pregnant or parenting, have been in contact with the juvenile justice system in the past, are at least 1 year behind the expected age/grade level, are English learners, are gang members, have dropped out of school in the past, or have a high absenteeism rate at school. Reporting reading and math pre- and post-test results on at-risk programs is optional.) Neglected Programs (Neglected Programs: An institution for neglected children and youth is a public or private residential facility, other than a foster home, that is operated primarily for the care of children who have been committed to the institution or voluntarily placed under applicable State law due to abandonment, neglect, or death of their parents or guardians.) Juvenile Detention Facilities (Juvenile Detention Facilities: Detention facilities are shorter term institutions that provide care to children who require secure custody pending court adjudication, court disposition, or execution of a court order, or care to children after commitment.) Juvenile Corrections (Juvenile Corrections: An institution for delinquent children and youth is a public or private residential facility other than a foster home that is operated for the care of children and youth who have been adjudicated youth (including non-secure facilities and group homes) in this category.) Other Programs (Other Programs: Any other programs, not defined above, which receive Title I Part D funds and serve non-adjudicated children and youth.)
	Cancel Back Save Next

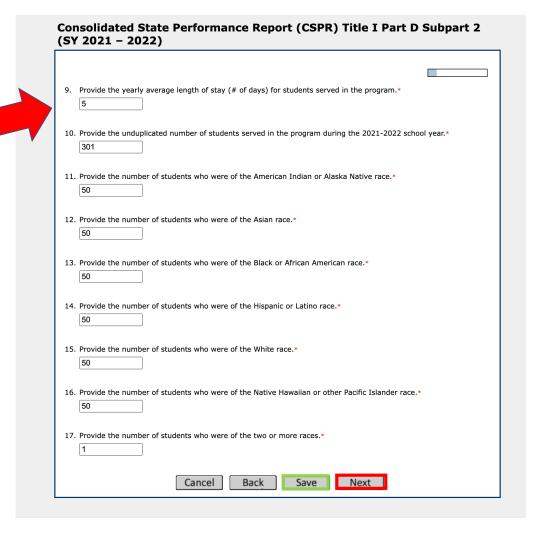


Served Student Po	pulation	
8. Provide the total yearly	length of stay (# of days) each student served in the program.*	
	Cancel Back Save Next	

This is a **Sum** for All Students.

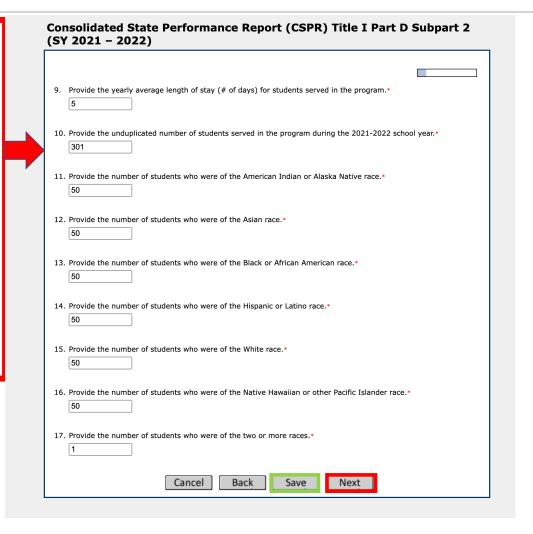


Response from #8
Divided by the response from #10 gives the answer for #9.

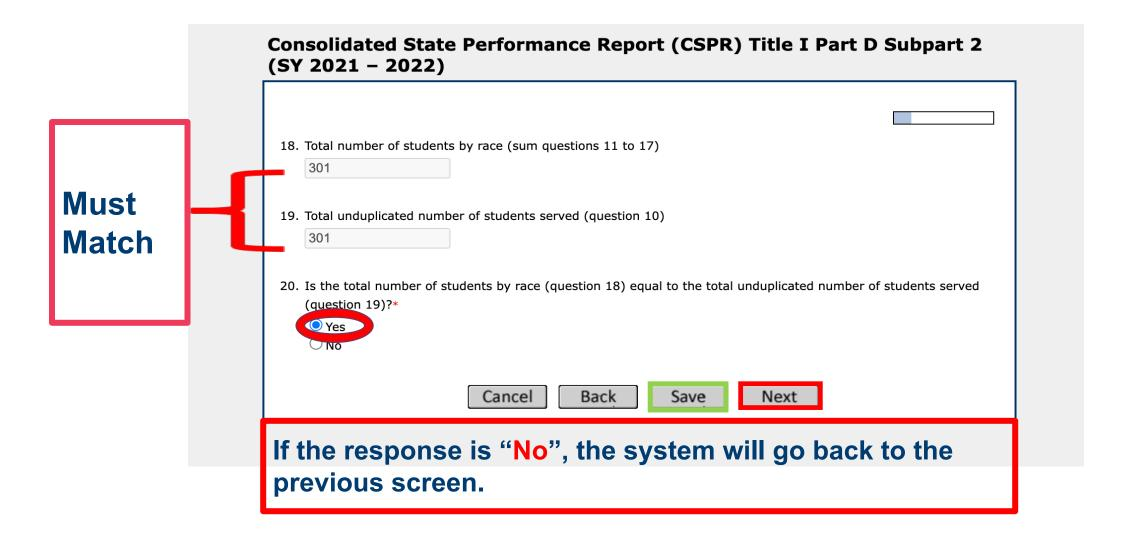




"Unduplicated" –
Individual
students were
counted only
ONCE, even if they
were admitted to
the SAME facility
or program
multiple times.



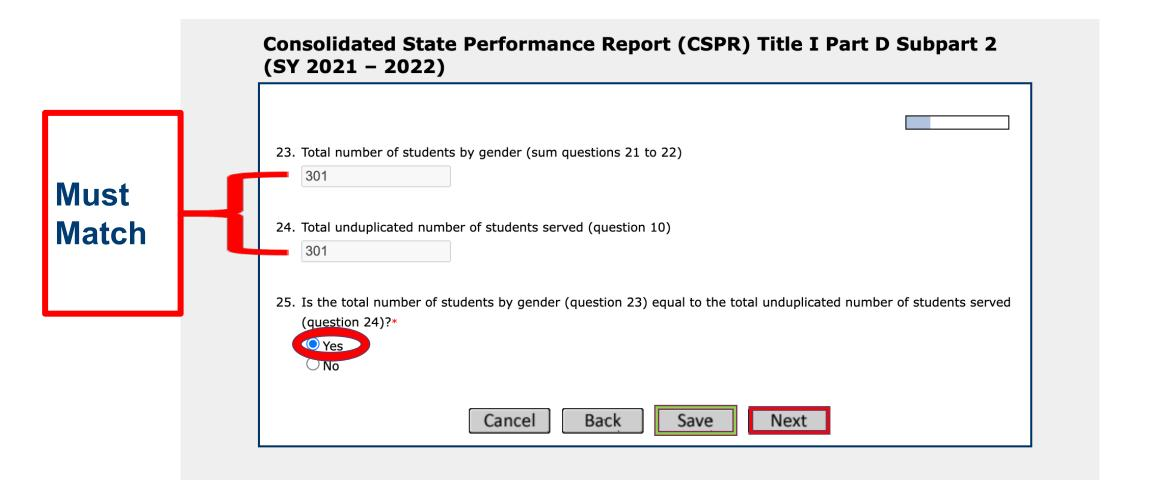






Consolidated State Performance Report (CSPR) Title I Part D Subpart 2 (SY 2021 - 2022) 21. Provide the number of **Female** students.* 150 22. Provide the number of Male students.* 151 Cancel Back Save



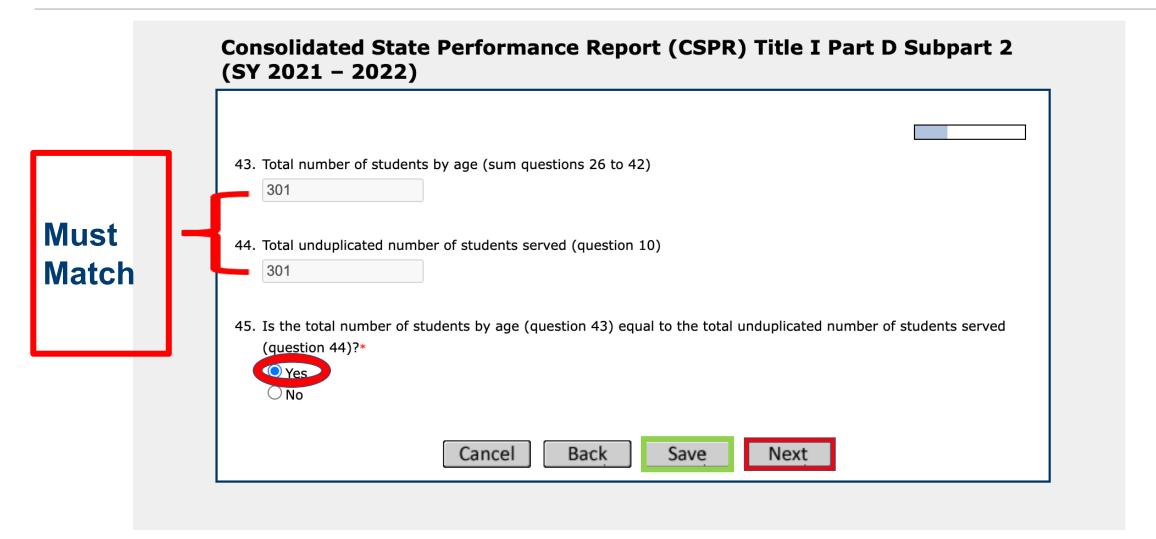




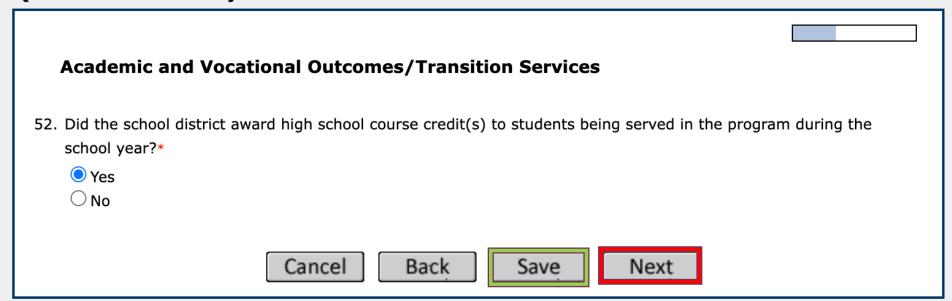
26. Provide the number of students	s served in the program who were 3-5 yea	ars old.*
27. Provide the number of students	s served in the program who were 6 years	s old.*
28. Provide the number of students	s served in the program who were 7 years	s old.*
29. Provide the number of students	s served in the program who were 8 years	s old.*
30. Provide the number of students	s served in the program who were 9 years	s old.*
31. Provide the number of students	s served in the program who were 10 year	rs old.*
32. Provide the number of students	s served in the program who were 11 year	rs old.*
33. Provide the number of students	s served in the program who were 12 year	rs old.*

34.	Provide the number of students served in the program who were 13 years old.* 30
35.	Provide the number of students served in the program who were 14 years old.* [45]
36.	Provide the number of students served in the program who were 15 years old.* [40]
37.	Provide the number of students served in the program who were 16 years old.* [55]
38.	Provide the number of students served in the program who were 17 years old.* [45]
39.	Provide the number of students served in the program who were 18 years old.* 35
40.	Provide the number of students served in the program who were 19 years old.* 15
41.	Provide the number of students served in the program who were 20 years old.* 1
42.	Provide the number of students served in the program who were 21 years old.* 1
	Cancel Back Save Next











53. Provide the number of students who earned high school course credits while in the program.*
54. Provide the number of students who earned high school course credits after exiting the program within 90 days.*
Cancel Back Save Next



Consolidated State Performance Report (CSPR) Title I Part D Subpart 2 (SY 2021 - 2022) 55. Total number of students who earned high school credits while in and after exiting the program (sum questions 53 to 54) 49 56. Total unduplicated number of students served (question 10) 50 57. Is the total number of students who earned high school credits while in and after exiting the program (question 55) less than or equal to the total unduplicated number of students served (question 56)?* Yes ○ No Next Back Save Cancel



Consolidate (SY 2021 -	State Performanc 022)	e Report (CSPR)	Title I Part D S	ubpart 2
			[
46. Provide the no	nber of students who had one	or more disabilities that requ	uire Special Education s	services.*
47. Provide the no	nber of students who were Lim	nited English Proficient (L	.EP).*	
48. Provide the no	nber of students who were Ho	meless.*		
49. Provide the n	nber of students who were Un	naccompanied Homeless Y	outh.*	
50. Provide the no	nber of students who were Im	migrants.*		
51. Provide the no	nber of students who were Mig	grants.*		
	Cancel	Back Save	Next	



	ict award a high school diploma to students served in the program during the school year?*
○ Yes ● No	
	Cancel Back Save Next



(31 2021 - 2022)
59. Provide the number of students who obtained a high school diploma from the school district while in the program.* 5
60. Provide the number of students who obtained a high school diploma from the school district after exiting the program within 90 days.* 20
Cancel Back Save Next



(01 2022 2022)	
59. Provide the number of sprogram.*	students who obtained a high school diploma from the school district while in the
60. Provide the number of sprogram within 90 days	students who obtained a high school diploma from the school district after exiting the s.*
	Cancel Back Save Next



	otal number of students who obtai rogram (sum questions 59 to 60)	ined a high school diploma from the school district while in and after exiting th
2	25	
ex 62	xiting the program (question 61) l 2)?* •• Yes	o obtained a high school diploma from the school district while in and after less than or equal to the total unduplicated number of students served (questi
	○No	

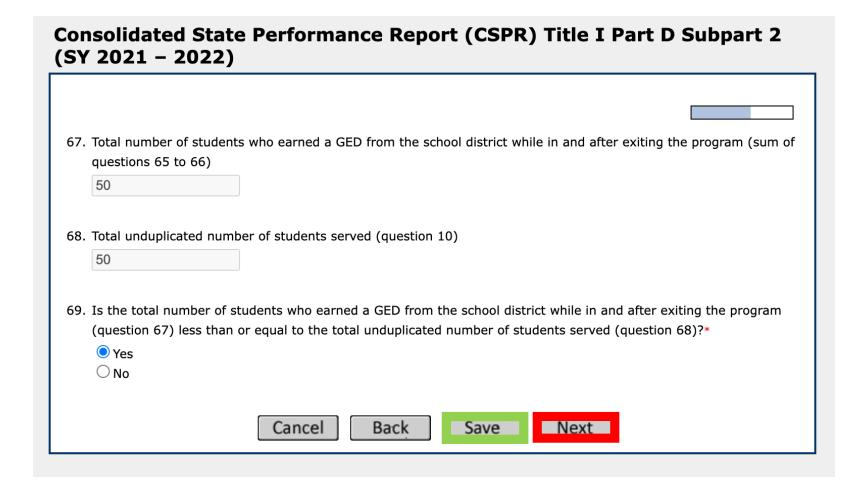


Consolidated State Performance Report (CSPR) Title I Part D Subpart 2 (SY 2021 – 2022) 64. Did the school district award a GED to students served in the program during the school year? Yes No Cancel Back Save Next



65. Provide the number	er of students who earned a GED from the school district while in the program.*
66. Provide the number days.*	er of students who earned a GED from the school district after exiting the program within 90
	Cancel Back Save Next







70. Provide the number of students who enrolled in a GED program while in the program.*
71. Provide the number of students who enrolled in a GED program after exiting the program within 90 days.*
Cancel Back Save Next



72. Total number of st	udents who enrolled in a GED program while in and after exiting the program (sum of questions
70 to 71)	
10	
72) less than or eq	r of students who enrolled in a GED program while in and after exiting the program (question qual to the total unduplicated number of students served (question 73)?*
YesNo	



75. Provide the number of students who were accepted and/or enrolled into a post-secondary educational institution
while in the program.*
0
76. Provide the number of students who were accepted and/or enrolled into a post-secondary educational institution
after exiting the program within 90 days.*
1
Cancel Back Save Next



77. Total num	ber of students who were accepted and/or enrolled into a post-secondary educational institution while in
and after	exiting the program (sum questions 75 to 76)
1	
while in a	al number of students who were accepted and/or enrolled into a post-secondary educational institution nd after exiting the program (question 77) less than or equal to the total unduplicated number of served (question 78)?*
Yes	
○ No	



0. Provide the number of students who enrolled in job training courses/programs while in the program.*
1
1. Provide the number of students who enrolled in job training courses/programs after exiting the program within
90 days.*
2
Cancel Back Save Next



Consolidated State Performance Report (CSPR) Title I Part D Subpart 2 (SY 2021 - 2022) 82. Total number of students who enrolled in job training courses/programs while in and after exiting the program (sum questions 80 to 81) 83. Total unduplicated number of students served (question 10) 301 84. Is the total number of students who enrolled in job training courses/programs while in and after exiting the program (question 82) less than or equal to the total unduplicated number of students served (question 83)?* Yes \bigcirc No Back Save Next Cancel



85. Provide the number of students who obtained employment while in the program.*	
86. Provide the number of students who obtained employment after exiting the program within 90 da	ays.*
Cancel Back Save Next	



Consolidated State Performance Report (CSPR) Title I Part D Subpart 2 (SY 2021 - 2022) 87. Total number of students who obtained employment while in and after exiting the program (sum questions 85 to 88. Total unduplicated number of students served (question 10) 301 89. Is the total number of students who obtained employment while in and after exiting the program (question 87) less than or equal to the total unduplicated number of students served (question 88)?* Yes \bigcirc No Next Cancel Back Save



90. Provide the number of students after exiting.*	served in the program w	ho re-enrolled in	their local school distri	ct within 90 days
205				
С	ancel Back	Save	Next	



"Long-term" – students' stays of 90 or more consecutive calendar days.

•	Results on Pre- and Post-tests for Long-Term Students: Reading and Mathematics
91.	Provide the number of students served in the program who were long-term students.*
	10
92.	Provide the number of long term students who completed the pre- and post-test Reading exams.*
	10
	Provide the number of long term students who completed the pre- and post-test in Reading and showed a negative grade level change.*
	1
	Provide the number of long term students who completed the pre- and post-test in Reading and showed no change in grade level.*
	Provide the number of long term students who completed the pre- and post-test in Reading and improved up to one full grade level.* 4
	Provide the number of long term students who completed the pre- and post-test in Reading and improved more than one full grade level.*
	Cancel Back Save Next



Consolidated State Performance Report (CSPR) Title I Part D Subpart 2 (SY 2021 - 2022) 97. Total number of long-term students completed the pre- and post-test Reading exams and showed some or no grade level change (sum questions 94 to 96) 98. Total number of long-term students who completed the pre- and post-test Reading exams (question 92) 10 99. Is the total number of long-term students who completed the pre- and post-test Reading exams and showed some or no grade level change (question 97) equal to the total number of long-term students who completed the preand post-test Reading exams (question 98)?* Yes ○ No Back Save Next Cancel



100. Provide th	ne number of long term students	who complete	ed the pre- and	post-test Mathema	atics exams.*
50					
	ne number of long term students grade level change.*	who complete	ed the pre- and	post- test in Math	ematics and showed a
5					
	ne number of long term students e in grade level.*	who complete	ed the pre- and	post- test in Math	ematics and showed
7	: iii grade level				
/					
	ne number of long term students full grade level.*	who complete	ed the pre- and	post- test in Math	ematics and improved
·	Tuli grade level.*				
20					
	ne number of long term students	who complete	ed the pre- and	post-test in Mathe	ematics and improved
	n one full grade level.*				
15					
		_			
	Cancel	Back	Save	Next	



Consolidated State Performance Report (CSPR) Title I Part D Subpart 2 (SY 2021 - 2022) 105. Total number of long-term students completed the pre- and post-test Mathematics exams and showed some or no grade level change (sum questions 102 to 104) 106. Total number of long-term students who completed the pre- and post-test Mathematics exams (question 100) 50 107. Is the total number of long-term students who completed the pre- and post-test Mathematics exams and showed some or no grade level change (question 105) equal to the total number of long-term students who completed the pre- and post-test Mathematics exams (question 106)?* Yes O No Back Next Cancel Save



Consolidated State Performance Report (CSPR) Title I Part D Subpart 2 (SY 2021 - 2022) Verification 108. I attest that all of the information included in this report is accurate and a true representation of the school district's implementation of its Title I, Part D, Subpart I program grants received during the 2021-2022 school year.* Agree ~ 109. Provide the name of the individual completing this survey.* JD 110. Job Title* Your Title

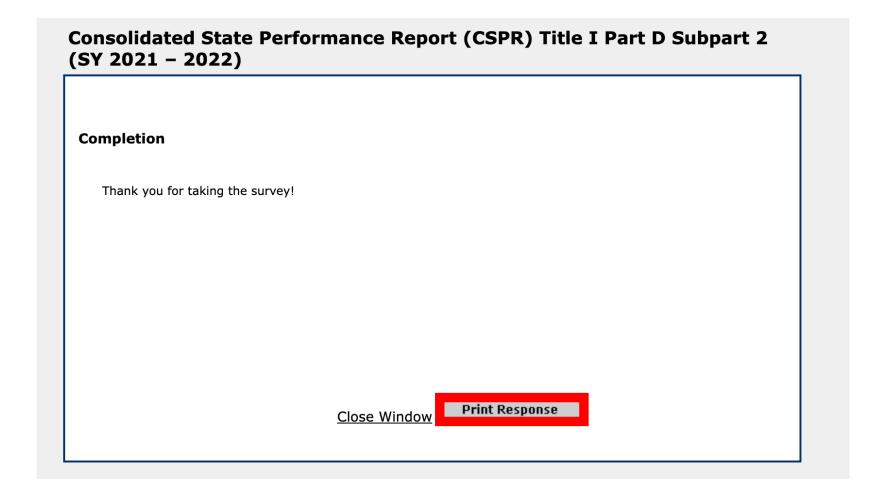
Back

Save

Done

Cancel









Dr. Judy K. Nelson, Executive Director

jnelson@mdek12.org

Brendsha A. Roby-Fletcher, Non-Competitive Grants Director

BrRoby-Fletcher@mdek12.org

mdek12.org





Barbara Greene, Title I, Part A Coordinator

bgreene@mdek12.org

John Woodard, Title I, Part D Coordinator

jwoodard@mdek12.org

mdek12.org



